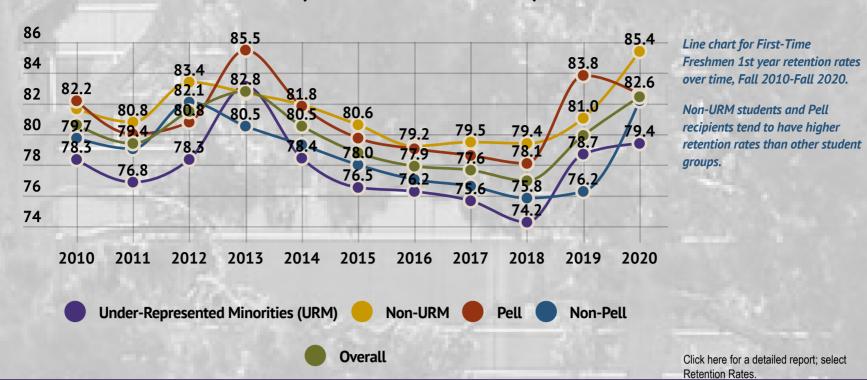
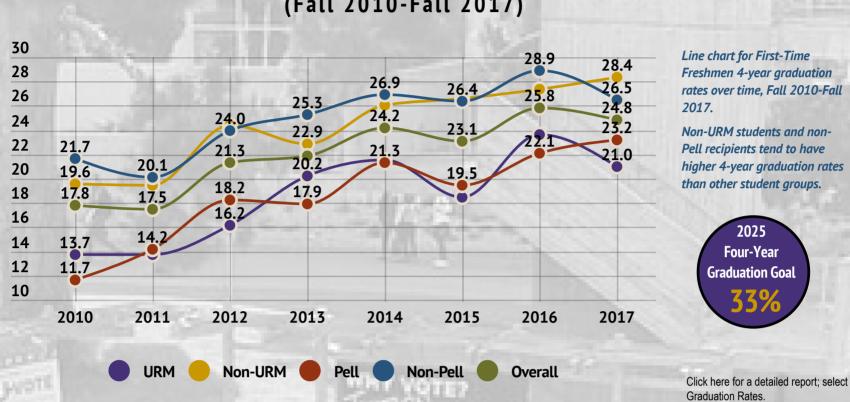


First-Time Freshmen Retention and Graduation Quick Facts

First-Time Freshmen 1st Year Retention Rates Over-Time (Fall 2010-Fall 2020)



First-Time Freshmen 4-Year Graduation Rates Over-Time (Fall 2010-Fall 2017)



Graduation Facts (Students Admitted as Freshmen and Graduated in Spring 2021)



Degrees

Degrees granted



3.35 GPA

Average cumulative **GPA** at graduation



130.5 Units Average earned units

at graduation



4.3 Years

Average time to

degree

average graduation facts for students who started as a Freshmen.

Facts and figures chart showing

Undergraduate Estimated Cost of Attendance (2022-2023)





On Campus

Living With Parents Size comparison chart for estimated cost of attendance that

Off Campus

includes: tuition fees (\$7,522 per year for 2022-23), books and supplies, and living costs (meals, housing, transportation, and personal expenses). Estimate is based on full-time enrollment. These costs may be

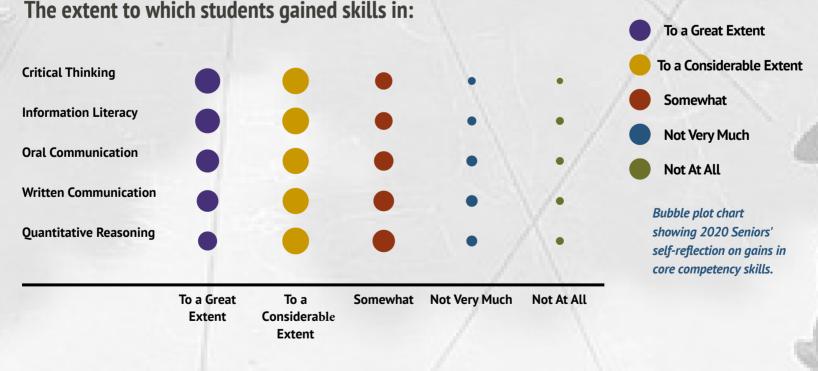
reduced by financial aid awards. In this scenario, the cost of attendance is less for a student


living on campus or with parents. For financial aid information, visit:

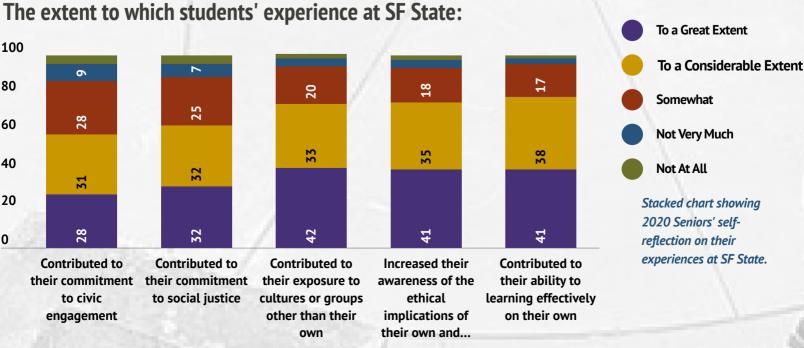
https://financialaid.sfsu.edu/financialaidguide.

Self-Reflection

2020 Graduating Seniors'







Data prepared by the Office of Institutional Research. For questions, contact: institutionalresearch@sfsu.edu.